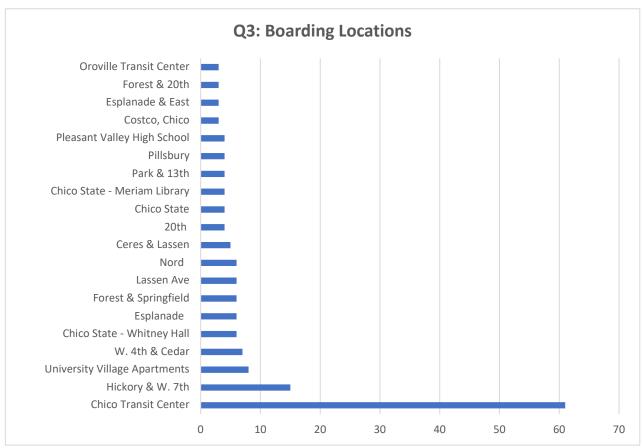


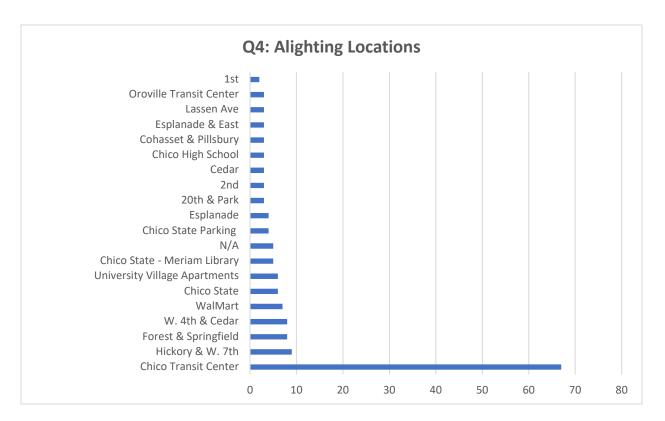
## Question 2: What time do you board the B-Line Bus?

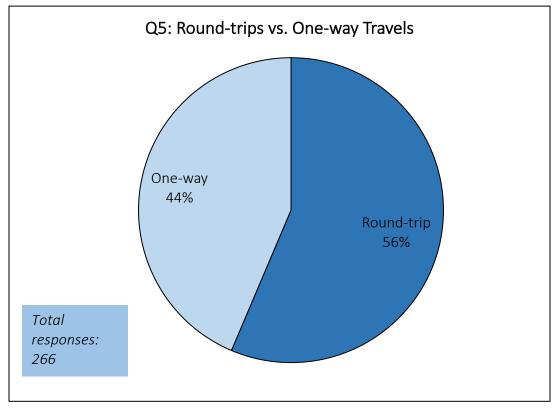
Q2: Time Respondent Boarded Bus			
From	То		
6:00 AM	7:00 AM	6	2%
7:00 AM	8:00 AM	14	6%
8:00 AM	9:00 AM	30	12%
9:00 AM	10:00 AM	22	9%
10:00 AM	11:00 AM	12	5%
11:00 AM	12:00 PM	13	5%
12:00 PM	1:00 PM	18	7%
1:00 PM	2:00 PM	41	16%
2:00 PM	3:00 PM	39	16%
3:00 PM	4:00 PM	20	8%
4:00 PM	5:00 PM	15	6%
5:00 PM	6:00 PM	11	4%
6:00 PM	7:00 PM	6	2%
7:00 PM	8:00 PM	2	1%
8:00 PM	9:00 PM	1	0%
Total Responses		250	





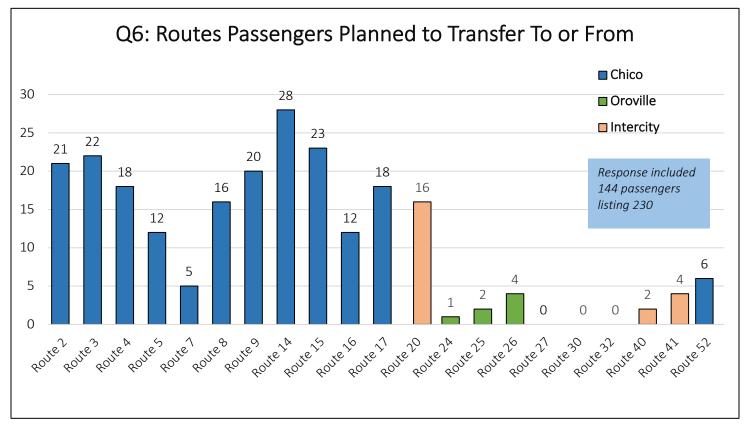
## Question 4: Where will you exit the bus?

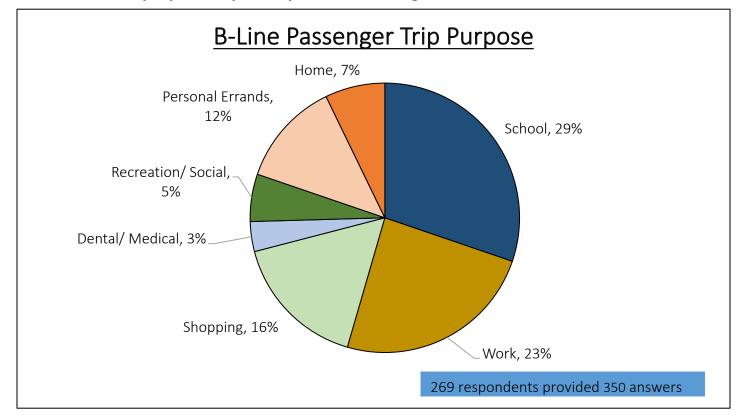






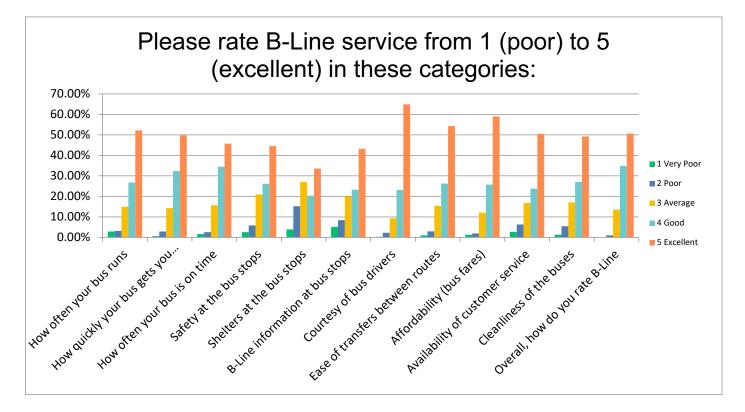
# Question 6: If you transferred (or will transfer), which routes will you use to complete your one-way trip? (Check all that apply)

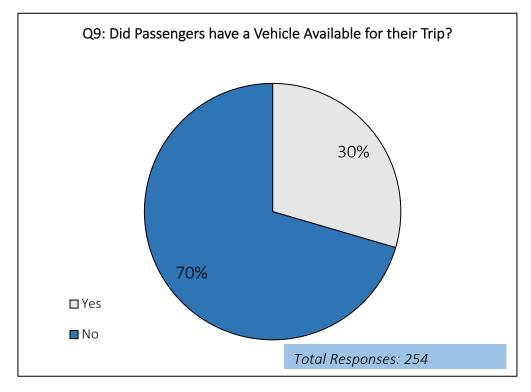




Question 7: What is (or was) the main purpose of your bus trip? If heading home, please choose the main purpose of your trip before heading home.

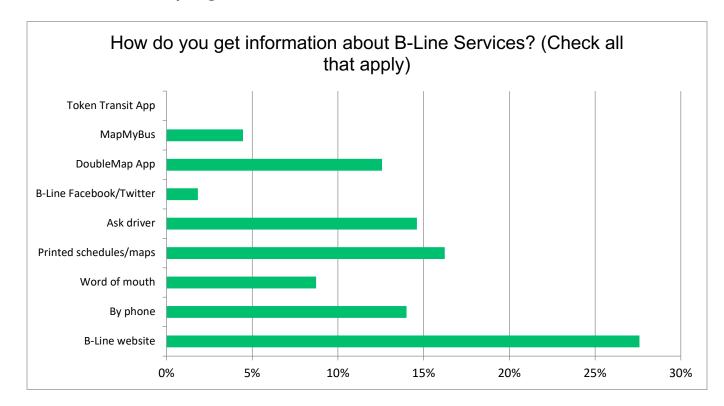
Question 8: Please rate B-Line service from 1 (very poor) to 5 (excellent) in these categories:



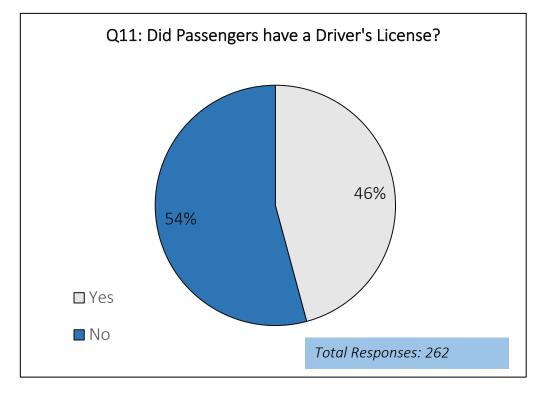


#### Question 9: Was there a vehicle you could have used for this trip instead of the bus?

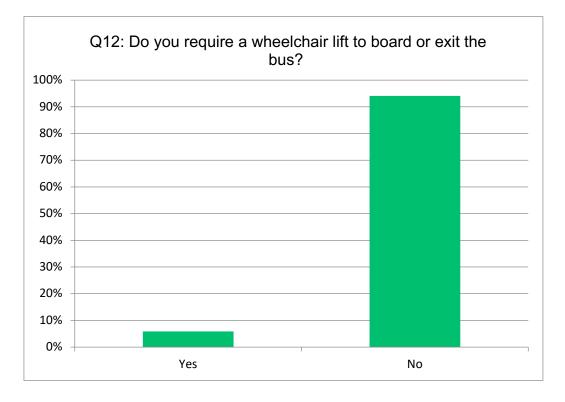
#### Question 10: How do you get information about B-Line Services?



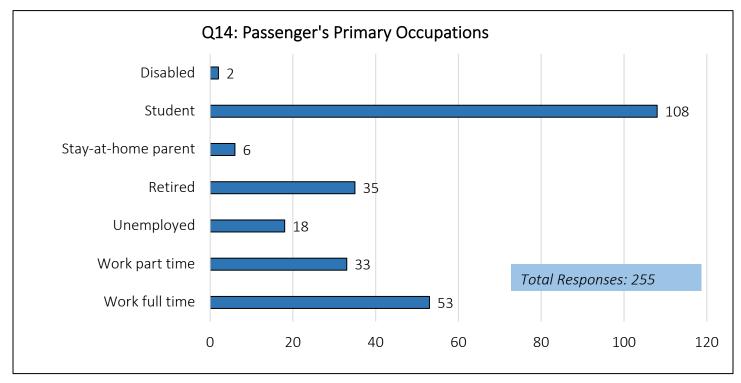
#### Question 11: Do you have a driver's license?



Question 12: Do you require a wheelchair lift to board or exit the bus?



#### Question 14: What best describes your occupation?



### Question 15: Which improvements would help you choose to ride the bus more often?

